

# Spinning Spools Quilt Guild January 2024 Newsletter

www.ShawneeSpinningSpoolsQuiltGuild.com

P O Box 3893, Shawnee OK 74802

## Officers and Board **Members**

President Gretchen Gaskill Vice President (Programs) Gina Ames Vice President Elect Tammy Houk

Recording Secretary Donna Dickeson Corresponding Secretary **Brigitte Winford** 

Treasurer

Pam Cook Past President

Marilyn Johnson

Board Members at Large Heather Curtis (9/24) Linda Lee (9/24) Laurie Myers (9/25) Vicky Stidham (9/25)

#### **Committee Chairs**

Baby Quilts Harriet Howard Benevolence Regena Morton **Charity Quilts** Lisa Hefner Historian **Darline Pendley** Hospitality Evelyn Pipkin Librarian Terry True Publicity Joi Grissom

Gretchen Gaskill

Website

#### From Your President

Hi everybody,

I hope you all had a safe and joyous Christmas! As I write this letter (a few days before the big day), I am finishing wrapping presents and getting ready to see the whole family, even the ones from out of state. I'm also trying (not very successfully) to not eat all the holiday cookies before everyone gets here.

Now is the time to look forward to the new year. Gina and the rest of the board have a lot of exciting things planned for the guild this year, so be sure to join us. I think we can all learn something from our speakers and activities. We also received a lot of great fabric from Gail Hammond's husband, so we can put together lots of new quilts, for those who need them and maybe also as fundraisers for the guild.

I hope to see you all at the January meeting and at Quilt Camp later in the month.

Happy quilting, Gretchen

The next general meeting of the Shawnee Spinning Spools Quilt Guild will be held January 4, 2024, 7:00 pm at the Shawnee Senior Center.

# Recipe: Spicy Saltines (Janet Coggins 2006)

Evelyn Pipkin wanted to share the recipe for the dish she brought to the Christmas Party. Enjoy!

One box regular Saltine crackers (4 sleeves)

1 ½ cups Canola Oil

1 to 1 ½ tablespoons crushed red peppers

One envelope Hidden Valley Ranch dressing mix (dry)

In a 2 gallon zip lock bag, pour oil, dressing mix, and red peppers. Squish around to mix. Toss in all crackers. Seal bag and tumble gently to coat crackers. Lay bag flat and turn gently every hour for several hours until oil is absorbed. Voila!!

SUGGESTIONS: Add dry Parmesan cheese or any dry spice you like.





## **January Birthdays**

Harriet Howard - January 7

Linda Lee - January 8

Rachel Pearson – January 15

Brigitte Winford – January 15

Tribby Hardway - January 23

## Mark Your Calendars

January Guild Meeting January 4 7 pm

January 26-28 January Quilt Camp 8 am to 10 pm

February 1 February Guild Meeting 7 pm March 7 March Guild Meeting 7 pm

## 2023 Block of the Month Finalization

Each month in 2023, you were given the design for a quilt block. Two months (April and September) had two block options. Now it's time to put those blocks together into a guilt top, to be shown at the March 2024 guild meeting. Everyone who meets the BOM requirements below will receive a prize. There will also be an additional prize given to the "best" quilt top, as voted by the members at the meeting.

### **BOM Requirements:**

- You must include at least one block from each month. For the months with two block choices (April and September), you only need to use one of the blocks, but you may use both if you wish.
- You may add additional blocks, sashing, embroidery, or anything else you want to the guilt top.
- The guilt top should be finished, but the guilt does not have to be completed (guilted and bound).

If you haven't made all your blocks yet and don't want to find your old newsletters, all of the patterns are available on the guild website at: https://shawneespinningspoolsquiltguild.com/index.php/ssqginformation/2023-block-of-the-month

Contact Gretchen if you have any questions.



# **Charity Quilts and Baby Quilts**

Both Lisa Hefner and Harriet Howard have been busy the last few weeks. Shortly after our November meeting, Harriet was contacted by the Seminole County DHS and was asked if the guild could provide guilts for their foster children – approximately 50 children. The guild already had a few charity and baby guilts on hand that would work. A call was put out to guild members requesting throw size guilts be brought to the Senior Center on the next three Wednesdays. As per usual, our guild members went above and beyond and 52 guilts were collected and donated. Below are screen shots of a few of the guilts. We have pictures of all quilts and they will be shared at some point in the future.

Thank you to everyone who pitched in to make these kids' Christmas a little bit brighter (and warmer)!





#### **Committee Chairs**

If you would like to get more active with the guild, we still need volunteers for Librarian and Publicity.



# From Your Program Chairman

In January, we will have an introduction to color theory. There will be an interactive portion to help us all begin to think about color and how we use it. If you would like to really amp up your participation, bring some fabric in your favorite color combos. We will not be trading or exchanging. The fabric you bring in is yours, and you will leave the meeting with it. With that in mind, feel free to pin a name tag on your fabrics to discourage it walking away from you.:)

After looking at color theory we will be issuing the following "Crayon Challenge."

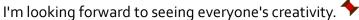
Members will randomly pull two crayons from a bag and use the colors pulled to create a project of any size. Background and an additional color may be added. The crayon colors chosen must make up 50% or more of the project.

This challenge is a fun way to stretch creativity and think about color in new ways. Consider making a donation quilt as your project. With all the quilts given to the Seminole foster children a few weeks ago, I'm sure our supply has dwindled. In April we will bring in our completed projects for Show & Tell.

In January, we will also be kicking off a new Block of the Month program for 2024. I will be presenting traditional 12.5" unfinished blocks that are beginner friendly with a few being beginner/intermediate. In addition, Brigitte Winford will be sharing some modern quilting techniques. She is going to start with some improvisational (or improv) techniques. Improv is one aspect of the modern quilting movement which provides a more relaxed approach to making quilts. Brigitte plans to provide instructions/guidance for blocks which can be easily incorporated into a quilt top along with the traditional 12.5" blocks I will be sharing. (We'll talk more about that in March.)

In February we will have a trunk show from our Guest Vonda Blando. She is a certified Laura Heine Collage instructor. She will have patterns available for purchase, and we are working out details for a class later in the year.

March will bring a discussion on Quilt Settings as well as showing off those 2023 Block of the Month quilt tops!















# **Upcoming Events and Activities**

# January 2024

Introduction to Color Theory Crayon Challenge 2024 Block of the Month Quilt Camp

# February 2024

Vonda Blando Trunk Show 2024 Block of the Month

## March 2024

Quilt Settings 2023 Block of the Month Reveal 2024 Block of the Month

# **December Birthdays and Show & Tell**

Photos will also be posted on the website (shawneespinningspoolsquiltguild.com/index.php/photo-gallery/2023-photos-july-december).























## **President's Block**

Marilyn Johnson, our former guild president, has been handing out kits for her President's Block. If you didn't get one, please get with Marilyn to see if she has any left.



# Minutes from General Meeting on December 7, 2023

President Gretchen Gaskill welcomed everyone to the meeting. There were 21 members present. Everyone enjoyed the pot-luck dinner, meeting resumed to business.

**Minutes** from last month's meeting accepted with no discussion. Motion to accept by Katherine Fowler, second, Cindy Cornelison. Passed

**Treasurer's report** – Motion to accept treasurer's report as printed in the newsletter by Mickey Kluding, Seconded by Katherine Fowler. Passed

Recognize December birthdays - Ann Dowdy present, Jolene Neu absent.

#### **Old/Unfinished Business**

- New board member Linda Lee selected to fill the recently vacated position, will serve until the end of the current term (Sept 2024).
- Donations to Seminole County DHS for foster children We were able to donate 50 + quilts. Thanks to many of our guild members for allowing us to pull this off in only 3 weeks. Harriet Howard will report later as to the exact number of quilts donated.
- Dues If not paid up for this year, you will be removed from the active list.

#### **New Business**

- Thank-you note received from Project Safe for quilts donated to them. Thank-you note received from Gail Hammond's family. The notes were given to Darline to be put in the Historian's scrapbook.
- Gail Hammond's family donated fabric and books and quilt kits to the Guild. Those items are being sorted out by the Wednesday group. There are a lot of quilt kits if anyone is interested in finishing the tops. Discussion to finish the quilts and use them as auction items for the upcoming Quilt Show
- **Programs**: Gina explained to us about the January program, Introduction to color theory. Gina will have all the details required in the newsletter. Be sure to check out her instructions.
- Board Meeting No board meeting in December. Next board meeting will be in mid-January.

#### **Committee Reports**

- **Block of the Month** Gretchen explained the final details of this challenge. To win a prize, finished quilt tops must be brought to the March meeting. You must include at least one of the patterns from each month. You may add additional blocks, sashing, etc. if desired. These details will be in the January newsletter.
- Baby Quilts Harriet Howard- Absent
- Benevolence Regena Morton- nothing to report.
- Charity Quilts Lisa Hefner She thanked everyone who made quilts and helped sew labels on the
  quilts for the Seminole County DHS Foster Children's project.
- **Historian** Darline Pendley- nothing to report.
- Hospitality Evelyn Pipkin nothing to report.
- Librarian Terry True- absent
- Publicity Joi Grissom asked the group if they would like an article in the paper about the Seminole
  County DHS Foster Children's project. It would be a wonderful thing, please contact Harriet for details
  and pictures.

Website - Gretchen Gaskill- nothing to report.

#### **Other Business**

January quilt camp, Tammy Houk and Shelley Alford are interested in hosting. Tentative dates for Quilt Camp are January 26, 27, 28. Watch for details in newsletter.

We enjoyed Show & Tell, Christmas block exchange and Dirty Santa fat quarter exchange.

## Next meeting - January 4, 7:00 pm

Meeting Adjourned


Submitted by Donna Dickeson 🗡

Treasurer's Report – November to December 2023	
November 21, 2023 Balance Forward	\$ 9796.49
INCOME	
INCOME:	
T-Shirts	\$71.00
Membership Dues	\$90.00
EXPENSES:	
1880 – Gretchen Gaskill, Toner for Printer	\$22.25
ENDING BALANCE (as of December 26, 2023)	\$9935.24

### **Advertisers**

Thanks to the following advertiser. Please take the time to visit them!





To place an ad with us, contact:

webmaster@shawneespinningspoolsquiltquild.com

Advertising rate is \$60 for 6 months or \$100 for one year. The ad will appear in our newsletter and will be posted on our website.

# Jan 2024 Block of the Month - Spinning Spools Block

# Cutting Instructions: Background Fabric:

A Sixteen 2 inch squares

B Eight 2 x 3.5 inch rectangles

Thread Fabric:

C Four 3.5 inch squares

Spool Fabric:

D Eight 2 x 6.5 inch rectangles



# Assembly Instructions:

Draw a diagonal line from corner to corner on the wrong side of each A background square. Place on **D** spool fabric making note that the lines go in opposite directions and NOT parallel. Sew on marked line. Trim ¼ inch from the sewn line, press open. Make 8 Spool End Units total. These should measure 2" x 6.5"

Sew 1 B background to 2 opposing sides of C thread fabric. Make 4 Thread Units total. These should measure 3.5" x 6.5".

Sew 2 Spool End Units to each Thread Unit, matching background fabrics. Make 4 Spools. These should measure 6.5" x 6.5".


Arrange Spools as pictured, sew together as you would a four patch. Block should measure 12.5" x 12.5".

More detailed instructions can be found here: https://ipscork.files.wordpress.com/2015/12/bom-september-2015.pdf

## A Bit of Modern Quilting

We're going to start our Modern Quilting adventure with a little bit of improv piecing. This improv block starts with a square and strips of fabric.

- 1. Cut a few 3 ½" background fabric squares
- 2. Cut a variety of  $4\frac{1}{2}$ " strips of fabric (Cut strips into different widths ranging from 1" to 2".)



5. Trim block to original 3 ½" square.



3. Lay a strip on the square at a slight angle, right sides together, leaving a bit of the background square visible on the right. Stitch in place using quarter inch seam allowance.



6. Voila! The block!




4. After stitching, fold strip over and press.



Now you can experiment by playing with this process. Use different width strips, different colored fabrics. Place strip at different angles.

Make several blocks and play with placement. Some examples are shown on next page.



See what kind of other placement ideas you can come up with. Have fun with it!